# Influenza Surveillance in Ireland – Weekly Report

Influenza Week 48 2020 (23<sup>rd</sup> November – 29<sup>th</sup> November 2020)











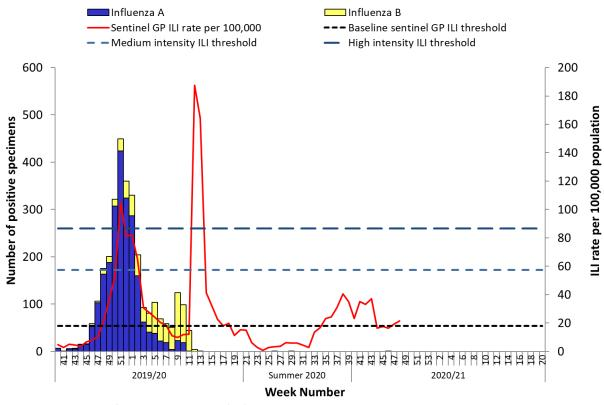
# **Summary**

There was no evidence of influenza viruses circulating in the community in Ireland during week 48 2020 (week ending 29/11/2020) or during weeks 40-47 2020. Rhinovirus and enterovirus detections continue to be detected throughout October and November 2020. COVID-19 epidemiology reports are published on www.hpsc.ie.

- <u>Influenza-like illness (ILI):</u> The sentinel GP influenza-like illness (ILI) consultation rate was 21.4 per 100,000 population in week 48 2020, compared to the updated rate of 19.4 per 100,000 during week 47 2020.
  - The sentinel GP ILI consultation rate is slightly above the Irish baseline threshold (18.1/100,000 population) for weeks 47 and 48 2020.
  - Current ILI consultations are reflecting SARS-CoV-2 activity, rather than influenza.
  - The sentinel GP ILI age specific consultation rates increased in those aged <15 years during week 48 2020 and remained stable in the 15-64 year age group and the ≥65-year age group, compared to previous weeks.
    </p>
  - <u>GP Out of Hours:</u> The proportion of self-reported cough calls to GP Out-of-Hours services remained high in all age groups during week 48 2020.
  - National Virus Reference Laboratory (NVRL):
    - Of 1108 non-sentinel specimens tested by the NVRL between weeks 40-48 2020, no confirmed influenza or RSV positive detections were reported.
    - Sentinel GP virology testing commenced during week 47, to date sixty-three GP sentinel specimens were tested for influenza and RSV and there were no positive detections.
    - Rhinovirus/enterovirus positive detections increased in September and continued to be detected in October and November 2020. Sporadic detections of adenovirus, human metapneumovirus and bocavirus were reported during weeks 40-48 2020.
  - Influenza notifications: No confirmed influenza cases were notified during weeks 40-48 2020.
  - RSV notifications: No confirmed RSV cases were notified during week 48 2020. Only one confirmed RSV case was notified this season to date, a hospitalised paediatric case during week 42 2020.
  - <u>Hospitalisations and Critical care admissions:</u> No confirmed influenza hospitalised or critical care cases were notified to HPSC during weeks 40-48 2020.
  - Mortality: There were no reports of deaths occurring in notified influenza cases during weeks 40-48 2020. There have been no excess all-cause deaths reported in Ireland since May 2020.
  - Outbreaks: No influenza, RSV or acute respiratory infection (ARI excluding COVID-19) outbreaks were reported to HPSC during weeks 40-48 2020.
  - <u>Influenza Vaccinations:</u> Up to the week ending 29/11/2020, 1,071,940 influenza vaccinations were provided by GPs and Pharmacists.
  - International: In the European region, influenza activity remained below inter-seasonal levels. WHO has reported that despite continued or even increased testing for influenza in some countries, influenza activity remained at lower levels than expected for this time of the year. Worldwide, of the very low numbers of influenza detections reported, seasonal influenza A(H3N2) viruses accounted for the majority of detections.

# 1. GP sentinel surveillance system - Clinical Data

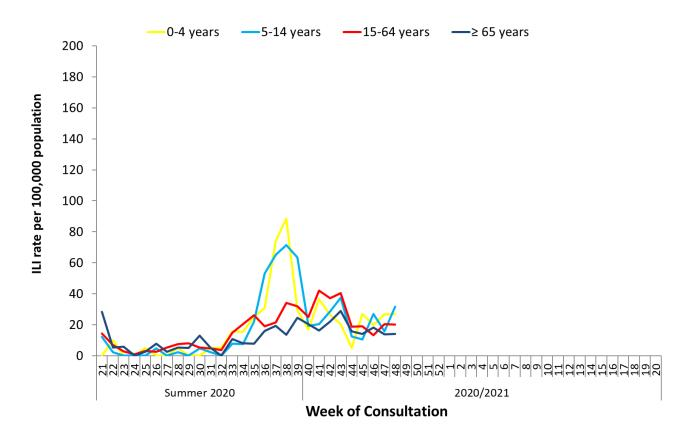
- During week 48 2020, 57 influenza-like illness (ILI) cases were reported from the Irish sentinel GP network, corresponding to an ILI consultation rate of 21.4 per 100,000 population, compared to the updated rate of 19.4 per 100,000 reported during week 47 2020 (Figure 1). On the 09/03/2020, GP ILI consultations changed from face-to-face consultations to phone consultations.
- The sentinel GP ILI consultation rate has now been above the Irish baseline threshold (18.1/100,000 population) for two continuous weeks. The GP ILI consultation rate was above baseline thresholds for nine continuous weeks (weeks 35-43 2020) reflecting circulation of SARS-CoV-2 in the community, rather than influenza viruses.
- Sentinel GP ILI age specific consultation rates were highest in those aged <15 years (30.1/100,000) and those aged 15-64 years (20.0/100,000) and lowest in those aged ≥65 years (14.0/100,000), (Figure 2 & Table 1).
- HPSC in consultation with the European Centre for Disease Prevention and Control (ECDC) has reviewed the Irish sentinel baseline ILI threshold for the 2020/2021 influenza season, which will remain at 18.1 per 100,000 population. ILI rates above this baseline threshold combined with sentinel GP influenza positivity >10% indicates the likelihood that influenza is circulating in the community. The Moving Epidemic Method (MEM) is used to calculate thresholds for GP ILI consultations using a standardised approach across Europe. The baseline ILI threshold (18.1/100,000 population), medium (57.5/100,000 population) and high (86.5/100,000 population) intensity ILI thresholds are shown in figure 1. Age specific MEM threshold levels are shown in Table 1.



**Figure 1:** Sentinel GP Influenza-like illness (ILI) consultation rates per 100,000 population, baseline ILI threshold, medium and high intensity ILI thresholds and number of positive influenza A and B specimens tested by the NVRL, by influenza week and season. *Source: ICGP and NVRL*\*

\*

<sup>\*</sup> Influenza testing has been minimal since March 2020 due to the COVID pandemic and caution is advised interpreting laboratory influenza detections from March-November 2020



**Figure 2:** Age specific sentinel GP ILI consultation rate per 100,000 population by week of phone consultation during the summer of 2020 and the 2020/2021 influenza season to date. *Source: ICGP.* 

Sentinel GP ILI	Below	Low	Madarata	Uiah	Evtroordinary	
Threshold Levels	Baseline	Low	Moderate	High	Extraordinary	

Sentinel GP ILI consultation/100,000 pop.	Week of consultation												
Schaller of Tel consultation, 190,000 pop.		37	38	39	40	41	42	43	44	45	46	47	48
All Ages	24.4	31.0	40.5	35.2	23.2	35.2	33.1	37.1	16.5	17.7	16.4	19.4	21.4
<15 yrs	45.9	68.0	77.0	52.3	18.6	25.8	27.8	31.8	10.0	16.1	24.7	19.4	30.1
15-64 yrs	19.2	21.4	34.3	31.9	25.2	42.2	37.1	40.5	18.8	19.0	13.3	20.5	20.0
≥65 yrs	16.1	19.3	13.5	24.5	20.5	16.3	22.0	29.1	15.7	14.1	18.2	13.9	14.0

**Table 1:** Age specific sentinel GP ILI consultation rate per 100,000 population by week (weeks 35-48 2020), colour coded by sentinel GP ILI age specific Moving Epidemic Method (MEM) threshold levels. *Source: ICGP*.

### 2. Influenza and Other Respiratory Virus Detections - NVRL

The data reported in this section for the 2020/2021 influenza season refer to sentinel and non-sentinel respiratory specimens routinely tested for influenza, respiratory syncytial virus (RSV), adenovirus, parainfluenza virus types 1-4 (PIV-1-4), human metapneumovirus (hMPV) and rhino/enteroviruses by the National Virus Reference Laboratory (NVRL) (tables 2 & 3 and figure 3).

- Of 1108 non-sentinel specimens tested by the NVRL during weeks 40-48 2020, no positive influenza or RSV detections were reported (Table 2).
- The COVID-19 pandemic caused disruption to sentinel GP influenza networks across the globe. In Ireland, virological surveillance for influenza and respiratory syncytial virus (RSV) within the GP sentinel network recommenced in week 47. Thirty-nine ILI specimens were tested during week 48 and there were no positive detections of flu or RSV in sentinel GP specimens. To date sixty-three GP ILI specimens were tested for influenza and RSV and there have been no positive detections.
- Rhinovirus/enterovirus positive detections increased in September and continued to be detected throughout October and November 2020 (Figure 3). Sporadic detections of adenovirus, human metapneumovirus and bocavirus were reported during weeks 40-48 2020 (Table 3).

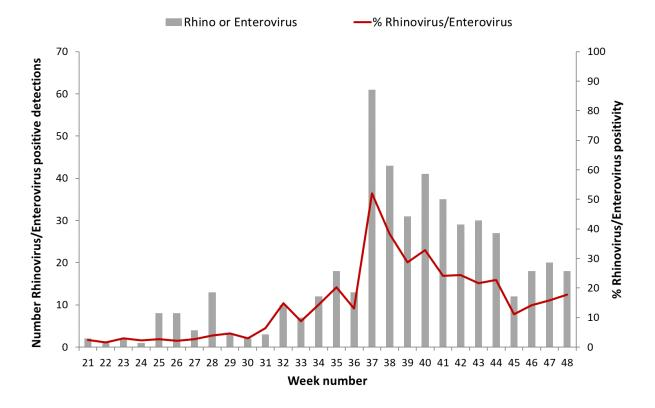
**Table 2:** Number of sentinel and non-sentinel<sup>†</sup> respiratory specimens tested by the NVRL and positive influenza and RSV results, for week 48 2020 and the 2020/21 season to date. *Source: NVRL* 

Week	Specimen type	Total tested	Number influenza	% Influenza positive	Number RSV positive	% RSV positive	
48 2020	Sentinel GP	39	0	0	0	0	
	Non- sentinel	101	0	0.0	0	0.0	
	Total	140	0	0.0	0	0.0	
2020/2021	Sentinel GP	63	0	0	0	0	
	Non- sentinel	1108	0	0.0	0	0.0	
	Total	1171	0	0.0	0	0.0	

**Table 3:** Number of non-sentinel specimens tested by the NVRL for other respiratory viruses and positive results, for week 48 2020 and the 2020/21 season to date. *Source: NVRL* 

Week	Total tested	Adenovirus	% Adenovirus	Rhino/enterovirus	% Rhino/enterovirus	Bocavirus	% Bocavirus	hMPV	% hMPV
48 2020	101	0	0.0	18	17.8	0	0.0	0	0.0
2020/2021	1108	48	4.3	189	17.1	2	0.2	5	0.5

<sup>†</sup> Please note that non-sentinel specimens relate to specimens referred to the NVRL (other than sentinel specimens) and may include more than one specimen from each case.



**Figure 3:** Number and percentage of non-sentinel Rhinovirus/Enterovirus positive specimens detected by the NVRL during the 2020/2021 season. *Source: NVRL.* 

## 3. Regional Influenza Activity by HSE-Area

Regional influenza activity levels will be based on laboratory confirmed influenza cases and/or outbreaks.

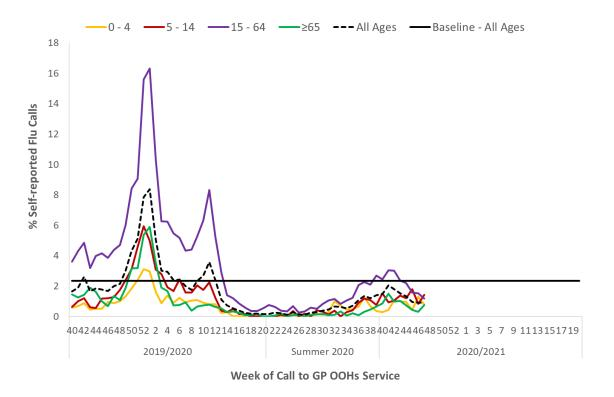
No confirmed influenza cases or outbreaks were notified in Ireland during weeks 40-48 2020. Geographic spread of influenza viruses is based on laboratory confirmed influenza case/outbreak data. No confirmed influenza activity was reported for any HSE-Area during this period.

### 4. GP Out-Of-Hours services surveillance

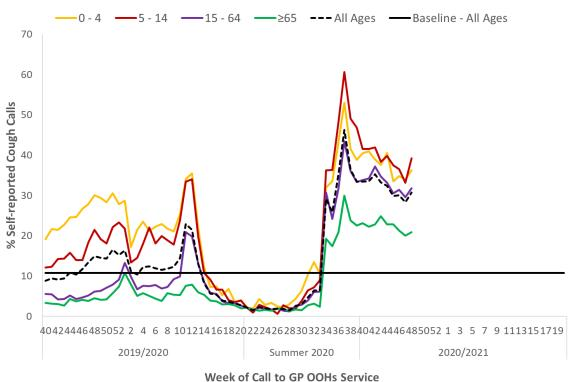
The Department of Public Health in HSE-NE is collating national data on calls to nine of thirteen GP Out-of-Hours services in Ireland. Records with clinical symptoms self-reported as flu/influenza or cough are extracted for analysis. This information may act as an early indicator of circulation of influenza, SARS-CoV-2 or other respiratory viruses. Data are self-reported by callers and are not based on coded diagnoses.

The proportion of influenza/ILI self-reported calls to GP Out-of-Hours services was below baseline levels during week 48 2020 at 0.8% (70/9265) and remains stable in comparison to previous weeks. Increases in the proportion of influenza/ILI self-reported calls to GP Out-of-Hours services occurred throughout September; this increase is usually observed each September when schools return from the summer break (Figure 4).

During week 48 2020, the proportion of self-reported cough calls to GP Out-of-Hours remained high at 30.7% (2844/9265) compared to 28.3% in week 47, (Figure 5). Data are continuously updated as more retrospective GP OOHs data are reported.



**Figure 4:** Percentage of self-reported Influenza/ILI calls for all ages and by age group as a proportion of total calls to Out-of-Hours GP Co-ops by week and season. The % Influenza/ILI calls baseline for all ages calculated using the MEM method on historic data is shown. *Source: GP Out-Of-Hours services in Ireland (collated by HSE-NE) & ICGP.* 



**Figure 5:** Percentage of self-reported COUGH calls for all ages and by age group as a proportion of total calls to Out-of-Hours GP Co-ops by week and season. The % cough calls baseline for all ages calculated using the MEM method on historic data is shown. *Source: GP Out-Of-Hours services in Ireland (collated by HSE-NE) & ICGP.* 

### 5. Influenza & RSV notifications

Influenza and RSV cases notifications are reported on Ireland's Computerised Infectious Disease Reporting System (CIDR), including all positive influenza /RSV specimens reported from all laboratories testing for influenza/RSV and reporting to CIDR.

Influenza and RSV notifications are reported in the <u>Weekly Infectious Disease Report for Ireland</u>. No confirmed influenza notifications were reported during weeks 40-48 2020. No confirmed RSV cases were notified during week 48 2020. Only one confirmed RSV case was notified during the 2020/2021 season to date, a hospitalised paediatric case notified during week 42 2020.

# 6. Influenza Hospitalisations

No confirmed influenza hospitalised cases were notified to HPSC during weeks 40-48 2020.

### 7. Critical Care Surveillance

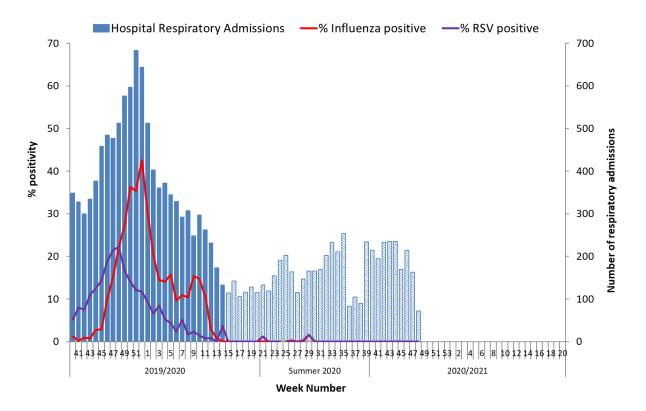
The Intensive Care Society of Ireland (ICSI) and the HSE Critical Care Programme are continuing with the enhanced surveillance system set up during the 2009 pandemic, on all critical care patients with confirmed influenza. HPSC processes and reports on this information on behalf of the regional Directors of Public Health/Medical Officers of Health.

No confirmed influenza cases were admitted to critical care units and reported to HPSC during weeks 40-48 2020.

# 8. Sentinel Hospital Network – Respiratory Admissions

The Departments of Public Health have established a network of eight sentinel hospitals located around the country, to report data on total, emergency and respiratory admissions on a weekly basis.

Respiratory admissions reported from the sentinel hospital network have remained relatively stable during weeks 40-48 2020 with a median of 214 respiratory admissions per week reported during this period. The number of reported admissions decreased to 72 in week 48. The COVID-19 pandemic has caused disruption to reporting from the sentinel hospital network, with only three of the eight hospitals reporting in week 48. During week 47, four of the eight sentinel hospitals reported respiratory admissions of 163 and (Figure 6) and during weeks 40-46, the same 5 hospitals made returns.



**Figure 6:** Number of respiratory admissions reported from the sentinel hospital network and % positivity for influenza and RSV (reported by the NVRL) by week and season. *Source: Departments of Public Health - Sentinel Hospital Network & NVRL. Weeks with missing sentinel hospital data are represented by the hatched bar.* 

### 9. Mortality Surveillance

Influenza-associated deaths include all deaths where influenza is reported as the primary/main cause of death by the physician or if influenza is listed anywhere on the death certificate as the cause of death. HPSC receives daily mortality data from the General Register Office (GRO) on all deaths from all causes registered in Ireland. These data have been used to monitor excess all-cause and influenza and pneumonia deaths as part of the influenza surveillance system and the European Mortality Monitoring Project. These data are provisional due to the time delay in deaths' registration in Ireland. <a href="http://www.euromomo.eu/">http://www.euromomo.eu/</a>

- There were no reports of any deaths occurring in notified influenza cases occurring during weeks 40-48 2020.
- During week 48 2020, no excess all-cause mortality was reported in Ireland after correcting GRO data for reporting delays with the standardised EuroMOMO algorithm. There have been no excess all-cause deaths reported in Ireland since May 2020.

### 10. Outbreak Surveillance

COVID-19 outbreaks are not included in this report; surveillance data on COVID-19 outbreaks are detailed on the HPSC website. https://www.hpsc.ie/a-z/respiratory/coronavirus/novelcoronavirus/casesinireland/

No influenza, RSV or acute respiratory infection (ARI - excluding COVID-19) outbreaks were notified to HPSC during weeks 40-48 2020.

### 11. Influenza Vaccinations

From the 1<sup>st</sup>September 2020 up to the week ending 29/11/2020, the total number of influenza vaccinations provided by GPs and Pharmacists was 1,071,940.

# 12. International Summary

Since the start of the COVID-19 pandemic, influenza activity globally has remained at low levels. The World Health Organization (WHO) has advised that current influenza surveillance data should be interpreted with caution as the ongoing COVID-19 pandemic has influenced health seeking behaviours, surveillance and reporting in sentinel sites, as well as testing priorities and capacities in Member States. The various hygiene and physical distancing measures implemented by Member States to reduce SARS-CoV-2 virus transmission have likely played a role in reducing influenza virus transmission.

As of 30<sup>th</sup> November 2020, WHO reported that despite continued or even increased testing for influenza in some countries, influenza activity remained at lower levels than expected for this time of the year. In the temperate zones of the northern and southern hemisphere, influenza activity remained below inter-seasonal levels. In the Caribbean and Central American countries, influenza activity of predominately B/Victoria viruses was reported in Haiti in recent weeks In Southern Asia, influenza activity was reported in Afghanistan and India. In South East Asia, influenza detections were reported in Cambodia and Lao People's Democratic Republic, Vietnam and Thailand. Worldwide, of the very low numbers of detections reported, seasonal influenza A(H3N2) viruses accounted for the majority of detections.

In the European region, influenza activity remained at inter-seasonal levels. Since the start of the season, only one (0.02%) of 4,433 sentinel-source specimens tested positive for influenza viruses. For week 47 2020, 12 specimens from non-sentinel sources tested positive for influenza: 8 A and 4 B. Since week 40 2020, 70 (0.09%) of 80, 027 non-sentinel specimens tested positive for influenza viruses: 42 (53.3%) A and 37 (46.8%) type B. Subtypes were determined as follows: 18 (75.0%) as A(H3) and 6 (25.0%) as A(H1)pdm09. Two (5.4%) of the 37 type B viruses were B/Victoria lineage, the remainder were not ascribed to a lineage. There were no hospitalised laboratory-confirmed influenza cases for week 47 2020. See ECDC and WHO influenza surveillance reports for further information.

Influenza Surveillance Report Page 9 of 10 03/12/2020

- Further information on influenza is available on the following websites:
  - Northern Ireland <a href="https://www.publichealth.hscni.net/publications/influenza-weekly-surveillance-bulletin-northern-ireland-202021">https://www.publichealth.hscni.net/publications/influenza-weekly-surveillance-bulletin-northern-ireland-202021</a> Europe ECDC <a href="https://ecdc.europa.eu/">https://ecdc.europa.eu/</a>
  - Public Health England https://www.gov.uk/government/collections/weekly-national-flu-reports
  - United States CDC <a href="http://www.cdc.gov/flu/weekly/fluactivitysurv.htm">http://www.cdc.gov/flu/weekly/fluactivitysurv.htm</a>
  - Public Health Agency of Canada <a href="http://www.phac-aspc.gc.ca/fluwatch/index-eng.php">http://www.phac-aspc.gc.ca/fluwatch/index-eng.php</a>
- Influenza case definition in Ireland <a href="https://www.hpsc.ie/a-z/respiratory/influenza/casedefinitions/">https://www.hpsc.ie/a-z/respiratory/influenza/casedefinitions/</a>
- COVID-19 case definition in Ireland https://www.hpsc.ie/a-z/respiratory/coronavirus/novelcoronavirus/casedefinitions/
- Avian influenza overview May August 2020 <a href="https://www.ecdc.europa.eu/en/publications-data/avian-influenza-overview-may-august-2020">https://www.ecdc.europa.eu/en/publications-data/avian-influenza-overview-may-august-2020</a>
- Avian influenza: EU on alert for new outbreaks <a href="https://www.ecdc.europa.eu/en/news-events/avian-influenza-eu-alert-new-outbreaks">https://www.ecdc.europa.eu/en/news-events/avian-influenza-eu-alert-new-outbreaks</a>
- Information on COVID-19 in Ireland is available on the HPSC website <a href="https://www.hpsc.ie/a-z/respiratory/coronavirus/novelcoronavirus/">https://www.hpsc.ie/a-z/respiratory/coronavirus/novelcoronavirus/</a>
- The WHO categorised COVID-19 as a pandemic on 11 March 2020. For more information about the situation in the WHO European Region visit:
  - o WHO website: https://www.who.int/emergencies/diseases/novel-coronavirus-2019
  - o ECDC website: https://www.ecdc.europa.eu/en/novel-coronavirus-china

# 13. WHO recommendations on the composition of influenza virus vaccines

The WHO vaccine strain selection committee recommend that quadrivalent egg-based vaccines for use in the 2020/2021 northern hemisphere influenza season contain the following:

- an A/Guangdong-Maonan/SWL1536/2019 (H1N1)pdm09-like virus;
- an A/Hong Kong/2671/2019 (H3N2)-like virus;
- a B/Washington/02/2019 (B/Victoria lineage)-like virus; and
- a B/Phuket/3073/2013 (B/Yamagata lineage)-like virus.

https://www.who.int/influenza/vaccines/virus/recommendations/2020-21 north/en/

### Further information on influenza in Ireland is available at www.hpsc.ie

#### **Acknowledgements**

This report was prepared by, Maeve McEnery, Martha Neary, Lisa Domegan, Eva Kelly, Adele McKenna, and Joan O'Donnell, HPSC. HPSC wishes to thank the sentinel GPs, the ICGP, NVRL, Departments of Public Health, ICSI and HSE-NE for providing data for this report.